## The Wall

EXPERIENCE GREATNESS.







EXPERIENCE GREATNESS.

Uniqueness needs a stage. Truly one-of-a-kind, The Wall brings any vision to life through innovation that ensures every visual is as stunning as it was intended to be. Delivering memorable content and illuminating the value of any space, whether a business or luxury residence, in profound ways, The Wall ensures a unique, immersive experience. Class without compromise. Greatness at its greatest.



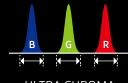
The Wall CORE

CORE TECHNOLOGIES

#### CORE TECHNOLOGIES

The next generation is now. From best-in-class picture processing engines to luxurious design innovation, The Wall's core technologies come together to generate an experience unlike any other powered by the greatness of Samsung.





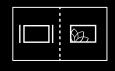




ULTRA CHROMA TECHNOLOGY

QUANTUM PROCESSOR FLEX

QUANTUM HDR TECHNOLOGY



TOTAL UX



TOTAL DESIGN



TOTAL ECOSYSTEM



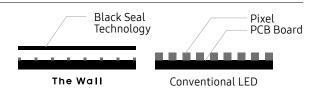
## BLACK SEAL TECHNOLOGY INJIER

Black is the essence of detail. The Wall embodies the essence of black.

The fusion of an exceptionally black base with specialized Black Seal Technology, delivers deep black levels for intense contrast and immaculate detail.

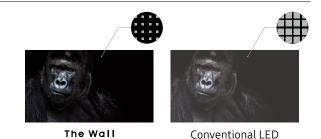
#### A UNIQUE SURFACE

Black Seal Technology creates a uniform, black canvas and enhances the durability of the display



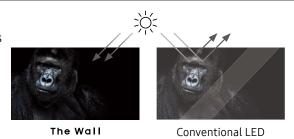
#### **GREATER BLACK AREA**

Increased black surface area makes the screen noticeably blacker



#### **GLARE-FREE VISUALS**

An anti-glare surface eliminates distractions to ensure deep blacks



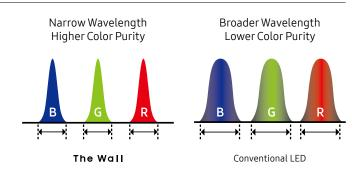
### ULTRA CHROMA TECHNOLOGY MJIWR

True detail comes to life through true colors. The Wall's inherent color qualities, with superior color purity than conventional LEDs, produce vibrant and natural colors for an awe-inspiring visual experience, bringing details to life like never before.

#### SUPERIOR COLOR PURITY


A narrower wavelength of color results in higher color purity, approximately 2 times\* better than conventional LEDs, for more precise and accurate color presentation

<sup>\*</sup>Figure of comparison is based on internal testing standards against the Samsung IF Series Smart LED Signage.







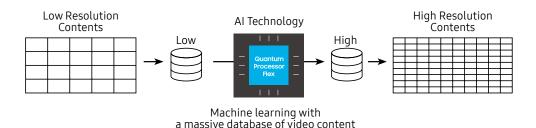


# QUANTUM PROCESSOR FLEX IMR

Al upscaling technology, powered by the Quantum Processor Flex, creates visual innovation with no boundaries. The intuitive resolution-to-screen size adjustment capability delivers a perfect view of reality in any size up to 8K resolution for a truly immersive experience.

#### **POWERFUL AI UPSCALING\***

The Quantum Processor Flex upscales content to the optimal resolution for the screen size through machine learning. It enhances low resolution content to high resolution through data creation, edge restoration and noise reduction.



\*Viewing experience may vary according to types of content and format.

## QUANTUM HDR TECHNOLOGY MJIWR

Boasting the industry's best picture quality engine, The Wall utilizes advanced HDR picture refinement technologies—LED HDR, HDR10+ support and Multi-link HDR—to render optimum peak brightness and contrast in every single scene for precise, true-to-life imagery.

#### LED HDR

#### **DYNAMIC PEAKING**

Up-levels content to optimal peak brightness

\*Brightness varies by model

#### **COLOR MAPPING**

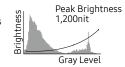
Prevents color distortion for refined, accurate color presentation

## Adaptive Gamut Mapping

The Wall

#### Brightness 2,000nit\* Gray Level

The Wall



Conventional LED

#### Single Gamut Mapping





Conventional LED

#### INVERSE TONE MAPPING

Analyzes and optimizes gradation and brightness levels to bring out details and eliminate glow



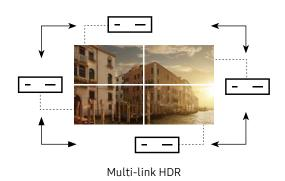
#### **HDR10+ SUPPORT**

Delivers peak brightness levels and optimizes image quality scene-by-scene using dynamic tone mapping



#### MULTI-LINK HDR

Produces HDR-level quality content without metadata supporting up to 8K resolution







### TOTAL UX IWR

Never turn off your taste. Going beyond the conventional display, two distinct modes allow The Wall to become a digital canvas to watch your favorites and exhibit your personal style.

#### CONTROL

You're in control. The Wall has several controller options suited to your preference.

#### **TABLET**

Browse and control content with access to advanced settings and options



<sup>\*</sup>Tablet must be provided by a third party

#### REMOTE

Easily control basic functions with convenient one-touch access buttons







TOTAL UX

### ENTERTAINMENT MODE INR

From live TV to movies, games and more, see your favorites come to life in real scale for a fully immersive and scintillating experience. Access to Samsung's Smart TV services and third party apps provides all forms of entertainment media.

ΤV







**GAMES** 



MUSIC



#### THIRD PARTY APPLICATIONS









<sup>\* 1.</sup> Application services vary by region and are subject to change without notification 2. Prime Video and all related logos are trademarks of Amazon.com, Inc. or its affiliates

### AMBIENT MODE INR

When you're done watching, Ambient Mode turns the screen into an accent piece that enhances the interior of any home, matching your personal taste.

#### **INFRAME**

Preset and customizable wall frame templates



### **ART & MEDIA ART**

Photographs, paintings and digital art



#### DÉCOR

Refined, moving decorative pieces



#### MY COLLECTION

Your own personal image collection



#### NATURE

Decorative motifs inspired by nature




#### **BACKGROUND THEME**

Samsung original wall backgrounds



<sup>\*</sup>Background feature accuracy may vary based on screen location, dependent on wall designs, patterns, and/or colors. \*Some features require a compatible tablet remote, provided by a 3rd party, to operate





TOTAL DESIGN

## INFINITY DESIGN INJINE

Experience infinity in a slim, bezel-less design that allows The Wall to seamlessly blend into its surroundings and you to see what you want to see.

#### **STANDARD**

#### CUSTOMIZED\*















TOTAL DESIGN


## DÉCOR FRAME INJIER

The Wall's frame features a refined, subtle-but-sleek metal finish that can be customized to reflect the design elements of any room.

\*Customization is only available for the IWR Series and must be provided by a third party

# MODULAR TECHNOLOGY IWJ

A modular form factor allows The Wall's size, shape and ratio to be customized to your spatial and aesthetic needs. Whether it's a spacious lobby or a private home theater, The Wall gives creative freedom to make optimal use of any space.



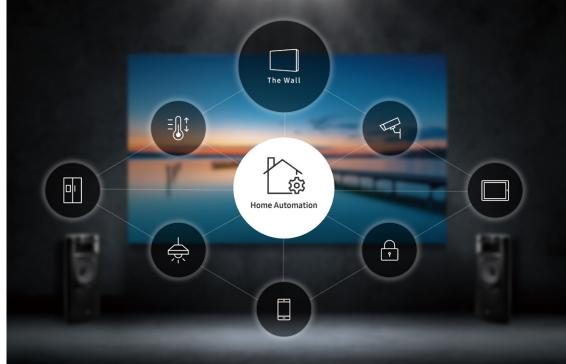
<sup>\*</sup>For any customized display outside the 16:9 aspect ratio, content must be set manually to the configuration of the screen to properly fit the display as shown in the simulated images.



## **TOTAL** ECOSYSTEM IWJ I WR

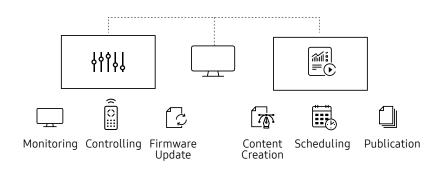
Experience the all-around greatness of The Wall with the capability to create an integrated ecosystem for both a business and luxury living environment.





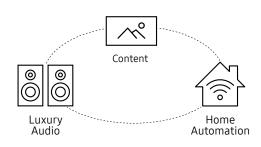
#### **BUSINESS**

The Wall is not just a screen, but provides a total display solution for any business. Samsung's MagicINFO solution provides device and content management capabilities for convenient access and operation.




#### **LUXURY LIVING**

Designed for a seamless full-scale experience, The Wall synchronizes harmoniously with various elements of a luxury entertainment system, including audio and home automation\*, while also providing diverse content options.




<sup>\*</sup> Please check with your service provider on compatibility with your home automation system




**HOTEL & CORPORATE LOBBY** 





LUXURY RETAIL SHOP



MUSEUM & GALLERY



**EXECUTIVE BOARD ROOM** 



STADIUM & ARENA VIP SUITE



LIVING & MEDIA ROOM





LIVING & MEDIA ROOM

<sup>\*</sup>The features simulated above require a compatible tablet remote, provided by a 3rd party, to operate



<sup>\*</sup>The features simulated above require a compatible tablet remote, provided by a 3rd party, to operate



BEDROOM

<sup>\*</sup>The features simulated above require a compatible tablet remote, provided by a 3rd party, to operate



**HOME CINEMA** 

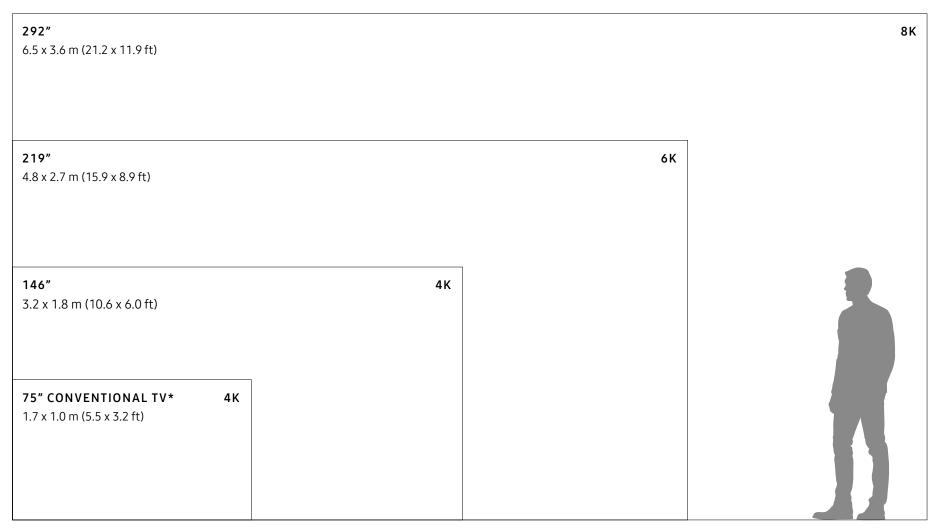
The Wall SPECIFICATIONS

## THE WALL

	Model	IW008J	IW008J IW008R	
Physical Parameters	Cabinet Size (W x H x D)	806.4 x 453.6 x 72.2 mm / 2.6 x 1.5 x 0.2 ft	806.4 x 453.6 x 29.9 mm / 2.6 x 1.5 x 0.1 ft	
•	Cabinet Weight	12.5 kg / 27.6 lb	11.5 kg / 25.4 lb	
Picture Quality	Picture Engine	Snow Processor	Quantum Processor Flex	
	Brightness (Peak / Max)	1,600 nit / 500 nit	2,000 nit / 250 nit	
	HDR	LED HDR, HDR10+ Support, Multi-link HDR	LED HDR, HDR10+ Support	
	Video Rate	50/60 Hz	100/120 Hz	
	Bit Depth	16 bit (Internal Processing 20 bit)	16 bit (Internal Processing 20 bit)	
Electrical Parameters	Power Consumption (Max)	190 (W/cabinet), 519 (W/m²)	170 (W/cabinet), 464.8 (W/m²)	
	Power Consumption (Typ)	130 (W/cabinet), 355 (W/m²)	150 (W/cabinet), 410.1 (W/m²)	
Smart Function		-	Entertainment Mode, Ambient Mode, Apps (Netflix, YouTube, etc.), Bixby (Voice), SmartThings (IoT)	
Accessories	Accessories	Décor Frame (Standard), Frame Kit	Décor Frame (Standard), Frame Kit * Provide Décor Frame Customizable Guide	
	Remote Control	-	Tablet App, Smart Control	
Service		Front Only <sup>(1)</sup>	Front Only <sup>(1)</sup>	
Certification		EMI Class B, Safety 60950 - 1	EMI Class B, Safety 60950 - 1	

<sup>(1)</sup> Front Service: Modules accessible through the front in groups of six

## SIZES



\*Dimensions based on a Samsung TV